
TYPE PROJECT

Overview

- si-en-na noun: sienna; plural noun: siennas; noun: Raw sienna comes from iron ore or ferric oxide found naturally in clays. Unlike yellow ochres, which are generally opaque, siennas are more transparent. Sienna was one of the first pigments used for painting and can be found in prehistoric cave art.
- Sienna Series was designed for the minimalist when illuminating a space because of its small profiles.
- DESIGNER SELECTIONS
- Sienna Series has 4 profile sizes, nominally: one inch by one inch, two inches by two inches, twoand one-half inches by two- and one-half inches and one and a half inch by three inches.
- Sienna Series has options of downlight only in our two-and one-half inch profile with flush and dropped lenses, and uplight /downlight options in our one inch and one and a half inch profile with a multitude of lens/louver/baffle options.
- Sienna Series has multiple choices for canopies and colors, just scroll down for your choices.
- Sienna Series is available in almost any CCT available in the market, we've selected the most popular, but don't let that stop you from asking for something different.
- Sienna 1 and 1.5 MCO have URG under 16 and Sienna 1 LL have URG under 19 on x-axis.
- Sienna Series is available in direct flush/dropped lens with integral driver in the two- and one-half inch profile and direct/indirect with Sienna 1.5 integral driver and remote driver in the one-inch profile. We can also tune in our drivers to a specific lumen output if required.
- Sienna Series is always available for your project's special customization needs, such as triangles, squares, rectangles, and others.
- Sienna Series qualifies as "Made in America", "American Made" and is part of our ECO sustainable end of life program.
- Sienna Series is also available as part of our EZ install/ ship program in our two- and one-half inch profile.
- For all: ies files, pictures, instructions, rfa files, and warranties...scroll to bottom.
- Please be advised that our Sienna Series is available in Pendant, Wall, Surface, Surface Grid and Recessed.



TYPE PROJECT

Ordering Format

PART NUMBER: SIE1-SR-MCO

Size	Lumens Direct	CCT Available	CRI Available	Direct Optics
2 = 2 Feet	D 3 = 350 LPF	27 = 2700 Kelvins	80 = 80-85 CRI 90 = 90-95 CRI	MCOQ25 = Micro Cavity Optic 25 Degree Beam
4 = 4 Feet	D 5 = 500 LPF	30 = 3000 Kelvins		
6 = 6 Feet	D7 = 750 LPF	35 = 3500 Kelvins		MCOQ35 = Micro
8 = 8 Feet	D10 = 1000 LPF	40 = 4000 Kelvins		Cavity Optic 35 Degree Beam
CL = Custom Length, add in notes (4 inches increment standard)		TW = Tunable White 2700-5000 Kelvins		MCOQ45 = Micro Cavity Optic 45 Degree Beam
Optic Finish Shape	Mounting	Driver / Voltage	Fixture Finish	Options
BKMR = Black Micro Cavity Lens Round Direct Only	SM = Surface Mount	RND 1 = Remote	W = Standard White	AWN = Lutron Athena Wireless Node (RF only) AWNS = Lutron Athena Wireless Node (with Sensor)
	Clips Gyp	Non-Dim Universal 120VAC	B = Standard Black	
WHMR = White Micro Cavity Lens Round Direct Only	SS = Slot Clip ST1 = Flat T-Bar Clip 9/16	RND 2 = Remote Non-Dim Universal 277VAC	SVR = Standard Silver	
			RAL = Enter RAL # in	
BKMS = Black Micro Cavity Lens Square	ST2 = Flat T-Bar Clip 15/16 SMA = 3 inch Adj. elbow for floor or shelf mtg.	RZT 1 = Remote 0-10v	notes section PA = Plated Aluminum-enter plated finish in notes CW = Standard Wood Finish - see wood PN # enter in notes.	OS = Occupancy Sensor
		dimming 120v dual 1%		REMD = Remote Emergency Driver - Battery Backup 120-277VAC
Direct Only		RZT 2 = Remote 0-10v		
WHMS = White Micro Cavity Lens Square Direct Only		dimming 277v dual 1%		
		RLE1 = Remote Lutron EcoSystem 1% DLC EE CCR / PWM SoftOnFadeToBlack		
			SW = Special pattern submitted by designer	
		RCC = Remote Custom Control - add in notes	AA = Anodized Aluminum -enter PN in notes section	

NOTES

ORDER NUMBER:



TYPE

PROJECT

Construction & Mounting

HOUSING

Extruded aluminum housings are supplied in nominal lengths of 2 ft- 8 ft. Fixtures may be continuously rowed (contact factory for details). Easy access to remote driver and LED boards. End caps are extruded aluminum.

REFLECTOR

Integral powder-coated LED housing with excessive reflectivity for increased focused direct lumen output.

FINISH

Standard powder-coated colors are white, black, and silver. Custom processed wood finishes, aluminum anodized finishes, chrome/gold plating, and custom finishes are available as well. We also accept RAL and Pantone numbers for powder-coating color choices. (except for louver, always black)

OPTICS

Extruded snap-in black microcavity optics formulated for LED light sources.

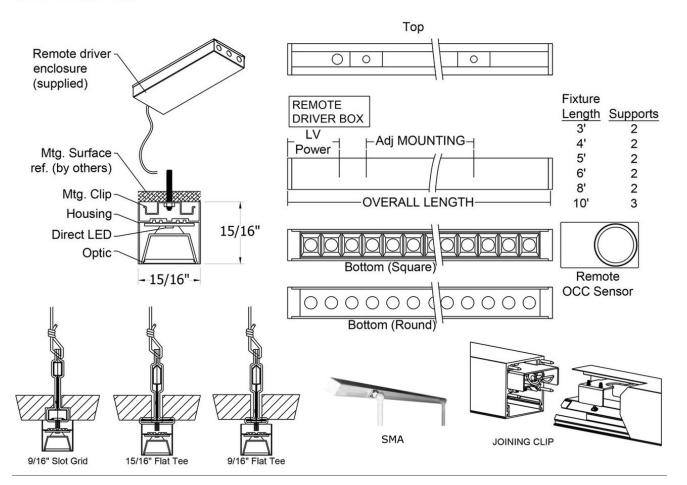
MOUNTING

Surface mounted has remote driver with the Sienna 1 MCO because it's too small to fit a driver. The cable uses gripper-style locking for field adjustments. Mounting clips supplied for surface mount.

LABELING


UL Approved

Sienna 1-MCO Surface





TYPE PROJECT





TYPE

PROJECT

Electrical / Driver

- Drivers Our drivers are specifically selected based on fixture application to ensure ultimate reliability and long life. We use only UL recognized brands of LED drivers. Our LED drivers feature HPF (high power factor), universal voltage 110 - 277 VAC and include 0-10V dimming. Please note, 277v has longer distances from power feed to power feed then 120v.
- If required, we can supply premium drivers such as Lutron, Eldoled and others upon request. Advanced control systems compliant drivers such as POE,DALI, DMX, etc. are also available, please consult factory.
- Rated life (90% survivorship) of 50,000 hours at 50° C max. ambient (and 70° C max. case) temperature. At maximum driver load: Efficiency >84%, PF>0.9, THD

- Our LED drivers feature HPF (high power factor), universal voltage 110 - 277 VAC and include 0-10V dimming.
- Remote emergency drivers are an option, long life, high temperature, recyclable Ni-Cad battery pack with test switch and charge indicator. EMR is a minimum of 90 minutes operation to meet code.
- POE We are working with Molex/Igor POE systems.
 We can add a POE driver into our fixtures or remote
 them. Based on the fixture you select, we will notify
 you (or you can contact the factory) to see if we can
 install the P-driver or the P-driver needs to be remote.
 Just add POE1 in the spec and we will advise. Please
 keep in mind you need to specify a complete POE
 control system before specifying POE1.

LED Perfomance

LED Output	CCT Color Temp	Watts	Lumens	Lumens per Watt	CCT Multiplier
Low	3500k	3.9 WPF	350 LPF	D 88LPW	2700 = .95
Medium	3500k	5.8 WPF	500 LPF	D 85 LPW	3000=.98
High	3500k	9.1 WPF	750 LPF	D 82LPW	3500=1
Very High	3500k	12.8 WPF	1000 LPF	D 78LPW	4000=1.03

- The table above is a quick reference. When calculating loads make sure you add direct and indirect LPW to get total wattage. Please refer to photometric report for detailed information.
- Our light engines are precisely designed for optimal operation of LED assemblies.
- Our standard LED's CCT (correlated color temperature) range is 2700K to 4000K. Other CCT values are available upon request.
- We log LED bin codes for each project we supply to ensure color consistency and keep a record of those projects for future reference.
- CRI offered is 80+, and 90+ Note: on 90+ CRI use .85 multiplier
- Tunable white, warm dim and other special LED colors available.
- Custom Lumens Available

- We design our own printed circuit boards to ensure high luminescence efficiency, low thermal resistance and long-term reliable operation.
- · Light engines are easily replaced.
- We use only recognized brand LED's with 3 SDCM (standard deviation color matching) with high color consistency. 2 SDCM available upon request.
- If you require a special LED manufacturer, please contact us. LED chip manufacturers used by Picasso are primarily (but not limited to) Nichia, Cree and Samsung.
- LRP "LED Reel Program" LED's for printed circuit boards come on reels' like old 8mm projectors and they're sold in lots just like fabric. At Picasso Lighting, we have a program where we make sure all of your reels come from the same lot for each project. This ensures excellent color consistency in large open spaces.
- LED life is rated at 50,000 hours

Certifications & Warranties

- Limited five-year limited warranty on all products that are installed according to the product's specifications. Fixture must be properly installed by qualified licensed electricians, who meet and understand local installation requirements. Proper ambient conditions are to be met. The normal indoor temperatures of 50-90 degrees F, no more than 95% RH and sufficient air flow are required. Fixture should not be modified, and no maintenance or repairs should be performed without the written authorization from Picasso Lighting.
- We manufacture based on approved spec sheets and submittals signed by the customers. Change orders must be in writing and will delay delivery.
- Picasso Lighting reserves the right to repair or replace a defective product with another product with a similar design and the same or better performance, or to refund the distributor for the purchase price. The costs of labor to replace luminaires are not covered.
- Warranty does not cover damage caused by transportation, damage caused by using the fixture in an area it is not UL rated for, damage caused by negligence, lack of maintenance, attempts to repair by unqualified or unauthorized personnel, by using non-original accessories/parts, fixtures installed in systems without power surge protection.
- Picasso Lighting must receive in writing any complaints regarding the defective products, no later than 3 weeks from delivery addressed to: ttoledo@picassoltg.com. Picasso Lighting will send a field technician to the site to evaluate the said defective product or may require product to be sent back to the factory for repair. The customer is responsible for the costs of disassembly and reassembly. We do accept field repairs and replacement labor from licensed electrical contractors but not without a written agreement signed by Picasso Lighting official. Failure to adhere to all warranty and certifications will void any recompense and the warranty.
- IBEW USA Union All fixtures are IBEW manufactured



TYPE

PROJECT

and assembled in the USA. UL listed for dry and damp locations.







Note: Picasso lighting industries, LLC reserves the right to make any design changes which will not affect the overall appearance or performance of the product. All ceilings to be adequately reinforced by others. All fixtures to be wired by licensed electrician only. The information contained herein is the sole property of Picasso Lighting Industries, LLC and may not be used without prior written consent of Picasso Lighting Industries, LLC. The 'USGBC member logo' is a trademark owned by the U.S. Green building council and is used by permission. The logo signifies only that Picasso Lighting Industries, LLC is a USGBC member; USGBC does not review, certify, or endorse the products or services offered by its members.

